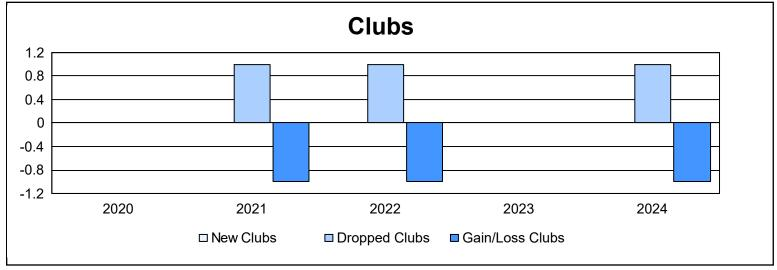
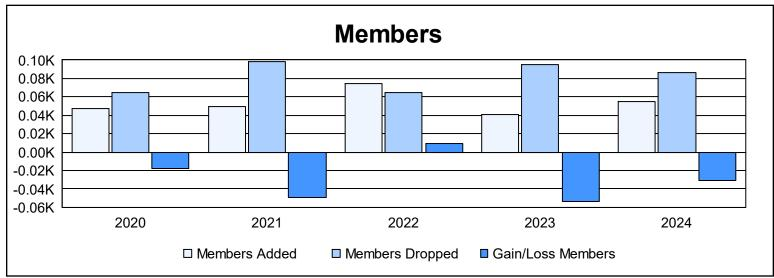
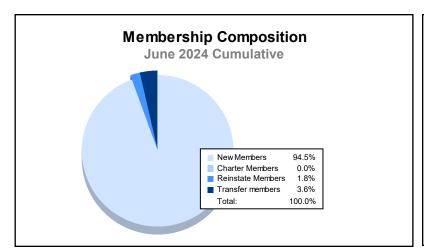
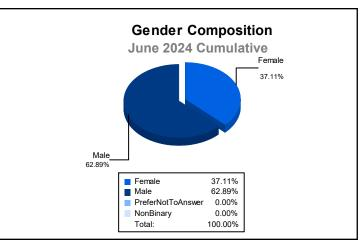
District 14 B As of June 2024 Cumulative

Year	New Clubs	Dropped Clubs	Gain/ Loss Clubs	New Members	Charter Members	Reinstate Members	Transfer Members	Total Member Added	Total Members Dropped	Gain/ Loss Members
2019-2020	0	0	0	37	0	5	5	47	65	-18
2020-2021	0	1	-1	42	1	5	1	49	98	-49
2021-2022	0	1	-1	69	0	0	5	74	65	9
2022-2023	0	0	0	37	1	1	2	41	95	-54
2023-2024	0	1	-1	52	0	1	2	55	86	-31
Average	0	1	-1	47	0	2	3	53	82	-29









MBR0065 Page 2 of 2 8/14/2024 5:24:47PM